

Fraunhofer CHALMERS **Research Centre** Industrial Mathematics

Mixed-Effects Modeling Using Stochastic SLU **Differential Equations – Application to** Pharmacokinetic Modeling AstraZeneca

Jacob Leander^{1,4}, Joachim Almquist^{1,5}, Christine Ahlström², Johan Gabrielsson³, and Mats Jirstrand¹

¹Fraunhofer-Chalmers Centre, Göteborg, ²CVMD iMed DMPK, AstraZeneca R&D, Mölndal, ³Department of Pharmacology and Toxicology, Swedish University of Agricultural Sciences, Uppsala, ⁴Department of Mathematical Sciences, Chalmers University of Technology, Göteborg, ⁵Department of Chemical and Biological Engineering, Chalmers University of Technology, Göteborg

Background and motivation

Nonlinear mixed-effects modeling is a popular tool for studying variability within and between individuals of a population. We have extended the ordinary differential equation setting commonly used in nonlinear mixed-effects models to include stochastic differential equations. The new approach is used to account for model misspecification and uncertainty in the underlying dynamics. The framework is applied to a pharmacokinetic model of nicotinic acid.

The stochastic mixed-effects framework

The state-space model for a single individual is described by a

Parameter estimation

Parameters are estimated by maximizing the population likelihood

system of stochastic differential equations depending on some input u_i and individual parameters ϕ_i

$$dx_i = f(x_i, u_i, \phi_i)dt + \sigma dW, \quad x_i(0) = x_0(\phi_i)$$

together with a measurement equation

 $y_{ij} = h(x_i, u_i, \phi_i) + e_{ij} \quad e_{ij} \sim N(0, S)$

where index *i* and *j* denote individuals and observations, respectively. In a mixed-effects model the individual parameters are assumed to be described by the functional relationship

	heta- fixed effects
$\phi_i = g(\theta, Z_i, \eta_i)$	Z_i - covariates
$\eta_i \sim N(0, \Omega)$	η_i - random effects

Using the stochastic mixed-effects model approach, we are able to explain three sources of variation: measurement error, model uncertainty and population variability.

function. It is approximated using the so called first order conditional estimation method (FOCE). The expression for the approximate population likelihood (APL) is given by

$$APL(\theta) = \sum_{i=1}^{N} l_i(\eta_i^*) - \frac{1}{2} \log \left| \frac{-\Delta l_i(\eta_i^*)}{2\pi} \right|,$$

where the Hessian matrix is approximated using first-order terms only

$$\Delta l_i \approx -\sum_{j=1}^{n_i} \frac{\partial \varepsilon^T}{\partial \eta} R_{ij}^{-1} \frac{\partial \varepsilon}{\partial \eta} - \Omega^{-1}.$$

The individual likelihood is given by

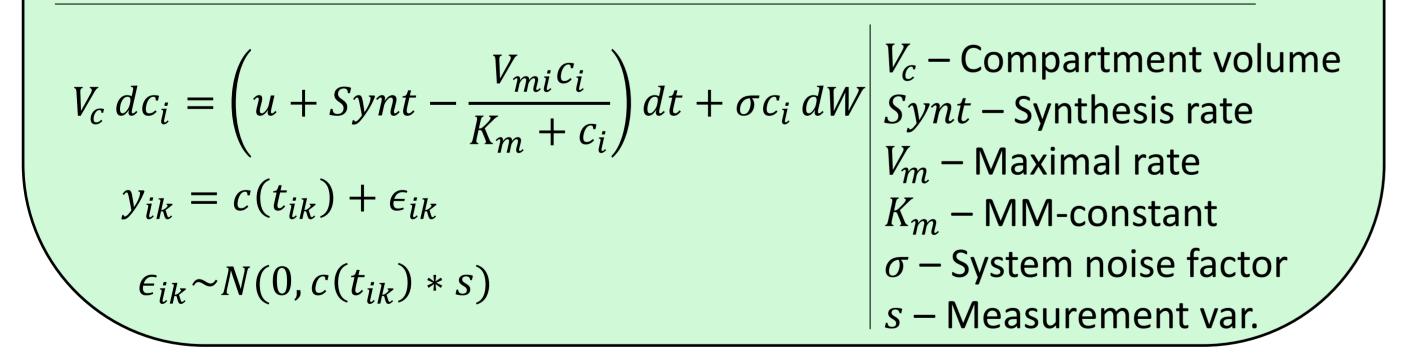
$$l_{i} = -\frac{1}{2} \sum_{j=1}^{n_{i}} (\epsilon_{ij}^{T} R_{ij}^{-1} \epsilon_{ij} + \log|2\pi R_{ij}|) - \frac{1}{2} \eta_{i}^{T} \Omega^{-1} \eta_{i} - \frac{1}{2} \log(|2\pi\Omega|).$$

To evaluate the APL, we first need to determine the residual vector and output covariance matrix at all measurements points for each individual. The Extended Kalman Filter (EKF) is a suitable choice to process the data [1], which is applicable also to nonlinear models. Gradients are computed using sensitivity equations.

Stochastic NiAc disposition in obese **Zucker rats**

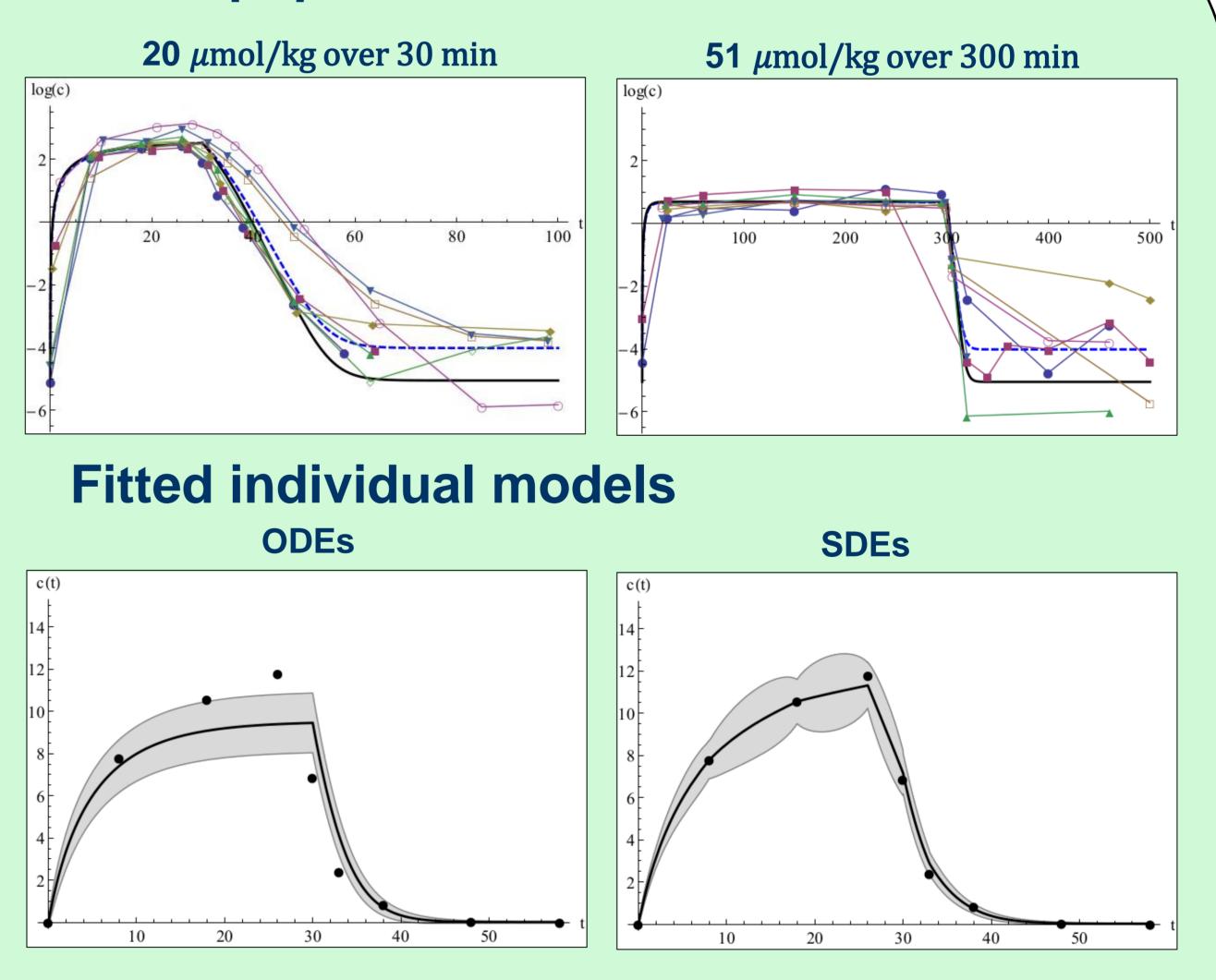
We have applied the stochastic mixed-effects framework to model the pharmacokinetics (PK) of nicotinic acid in obese rats. The stochastic PK model is an extension of a previously published deterministic model [2].

We model the pharmacokinetics by a one-compartment model with constant synthesis and nonlinear elimination of nicotinic acid. We are interested in identifying the 7 parameters V_c , Synt, V_m , K_m , s, ω_{Vm} and σ . We assume $V_{mi} \sim LN(V_m, \omega_{Vm}^2)$.



Parameter estimates (RSE %) $V_c - 0.32 (5.5)$ $K_m - 13.6 (21.5)$ $\omega_{Vm} - 0.13 (27.0)$

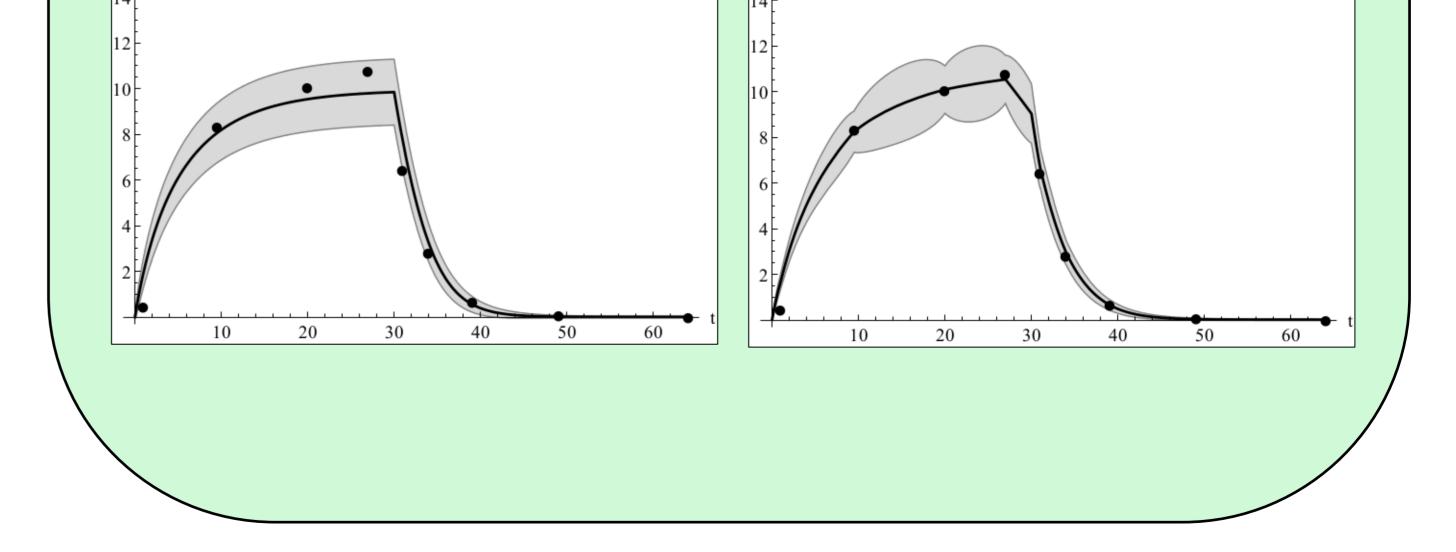
Fitted population model



Synt – 0.0018 (24.3) *s* – 0.058 (23.5) $V_m - 1.35 (16.7)$ $\sigma - 0.033 (15.7)$

Highlights

Combination of SDEs and mixed-effects models The framework allows for three source of variation in data Highly efficient gradient calculation using sensitivities Improved individual model fits for the NiAc data



Acknowledgements

This project has in part been supported by the Swedish Foundation for Strategic Research, which is gratefully acknowledged.

References

[1] Leander et al. Stochastic differential equations as a tool to regularize the parameter estimation problem for continuous time dynamical systems given discrete time measurements. Mathematical Biosciences, Volume 251, 54-52, 2014 [2] Ahlström et al. Feedback modeling of non-esterified fatty acids in obese Zucker rats after nicotinic acid infusions. Journal of Pharmacokinetics and Pharmacodynamics, Volume 40(6), 623-638, 2013